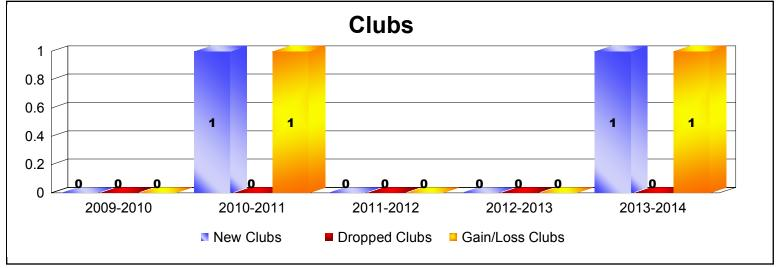
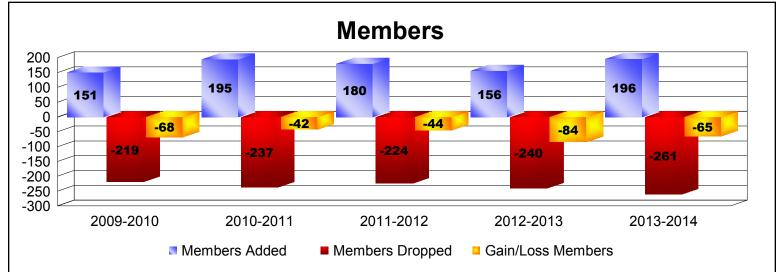
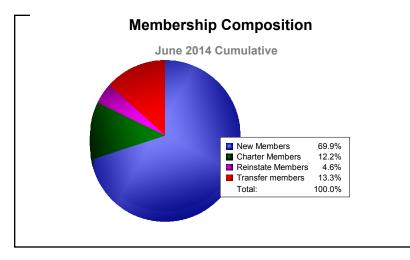
District 16 L

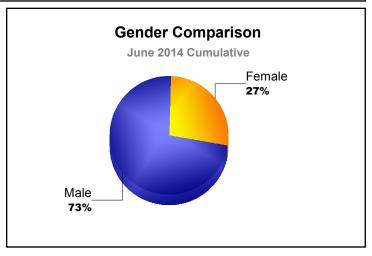
As of June 2014 Cumulative

Year	New Clubs	Dropped Clubs	Gain/ Loss Clubs	New Members	Charter Members	Reinstate Members	Transfer Members	Total Member Added	Total Members Dropped	Gain/ Loss Members
2009-2010	0	0	0	131	1	14	5	151	-219	-68
2010-2011	1	0	1	144	20	12	19	195	-237	-42
2011-2012	0	0	0	146	4	19	11	180	-224	-44
2012-2013	0	0	0	123	0	6	27	156	-240	-84
2013-2014	1	0	1	137	24	9	26	196	-261	-65
Average	0	0	0	136	10	12	18	176	-236	-61









MBR0065 Page 1 of 1 9/2/2014 12:31:42PM